**Recent Articles** 

Light, Cut, Nub, and

☐ CART

Q

**ABOUT** ~

Enjoy!

Dec 01, 2021

Cigar Keychain

Snob's Mailtime

Tabernacle David

Best Holiday Cigar Gifts

Ghost Glaze Ceramic

Cigar Stands from

Zimmer Design

Oct 16, 2021

Categories

antique cigar

Antique Pocket

barber pole cigar

best gift for cigar

best gifts for cigar

ceramic ashtray

cigar accessories

cigar accessory

cigar experience

cigar holiday gift

cigar holiday gift

cigar lighter tutorial

cigar pick cleaning

ceramic cigar

charter oak

accessories

Matchsafe

ashtray

review

smoker

smokers

ashtray

cigar 101

cigar box

cigar gift

ideas

cigar history

cigar lighter

cigar nubber

cigar nubbers

cigar pick

cigar picks

cigar podcast

cigar punch

cigar review

cigar scissor

cigar stand

handmade

accessory

luxury cigar

accessory

luxury cigar pick

nub cigar review

skull cigar rest

Sleight of Hands

soft flame cigar

soft flame lighter

tobacco history

whiskey barrel stave

new product

podcast

press

sale

lighter

the lounge

experience

tramp art

cigar rest

vintage

how to

luxury

Fratello

concrete ashtray

Fratello Bianco IV

handmade cigar

cigar rest

cigar boxes

Perfecto Cigar

Nov 10, 2021

Nov 04, 2021

Cigar Ashtray

Oct 18, 2021

2021

Nov 18, 2021

Featured on Cigar

**CUTTERS** ~

Search all products...

**NUBBERS** ~

**STANDS** 

LUX

**NEW!** 

SALE!

Home > Vice Merchant Cigar Blog > How to Replace Flint in Sisuman Butane Lighter

**ASHTRAYS** ~

## How to Replace Flint in Sisuman Butane Lighter Posted by Luis Paredes on Nov 23, 2020

If you've been enjoying your Sisuman Soft Flame Cigar Lighter, chances are it's time to replace the flint. It's an easy process that we've broken down into just a few steps.

## How to Replace Flint in Sisuman Butane Lighter

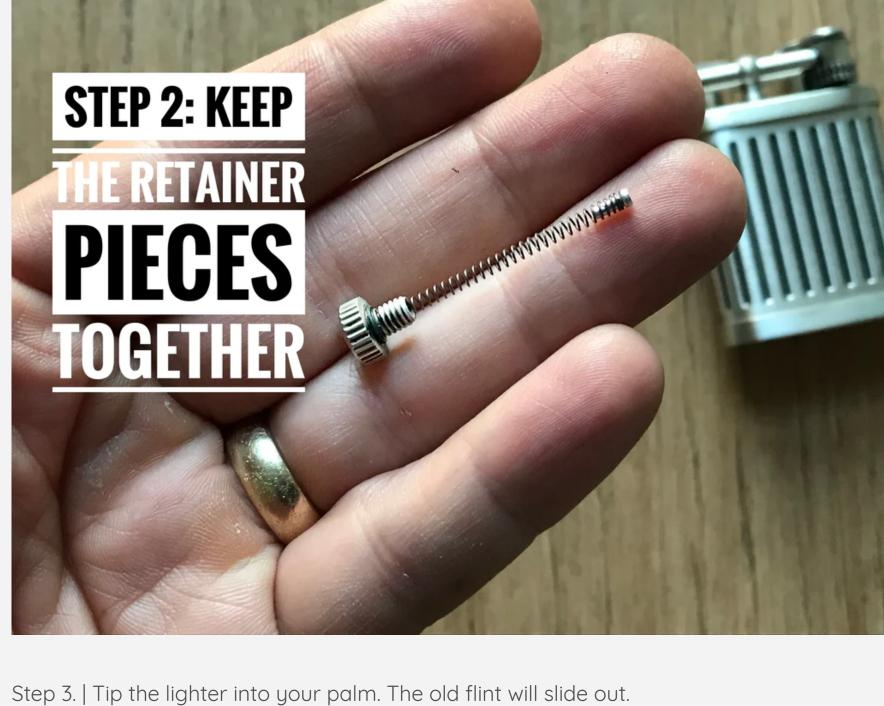
Step 1. | Twist off the retainer screw.

LIGHTERS ~

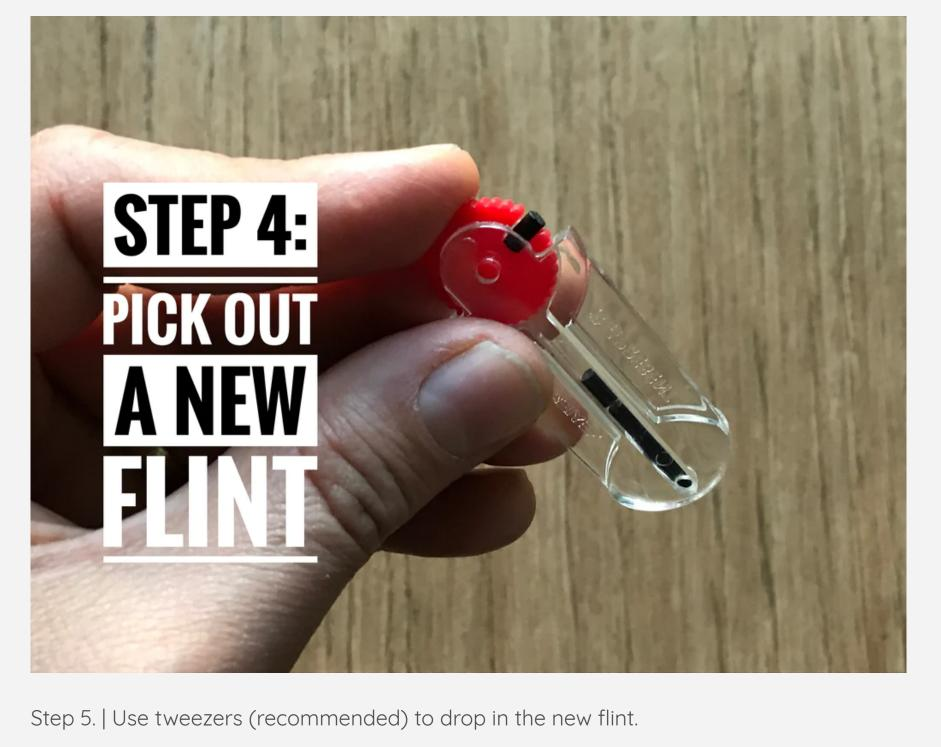
SHOP:

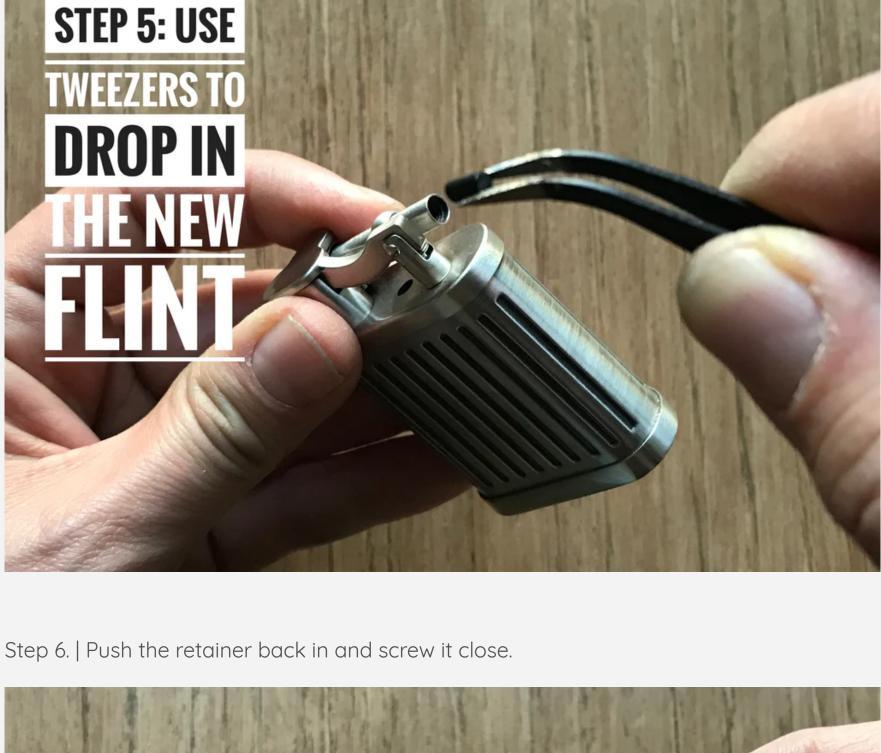


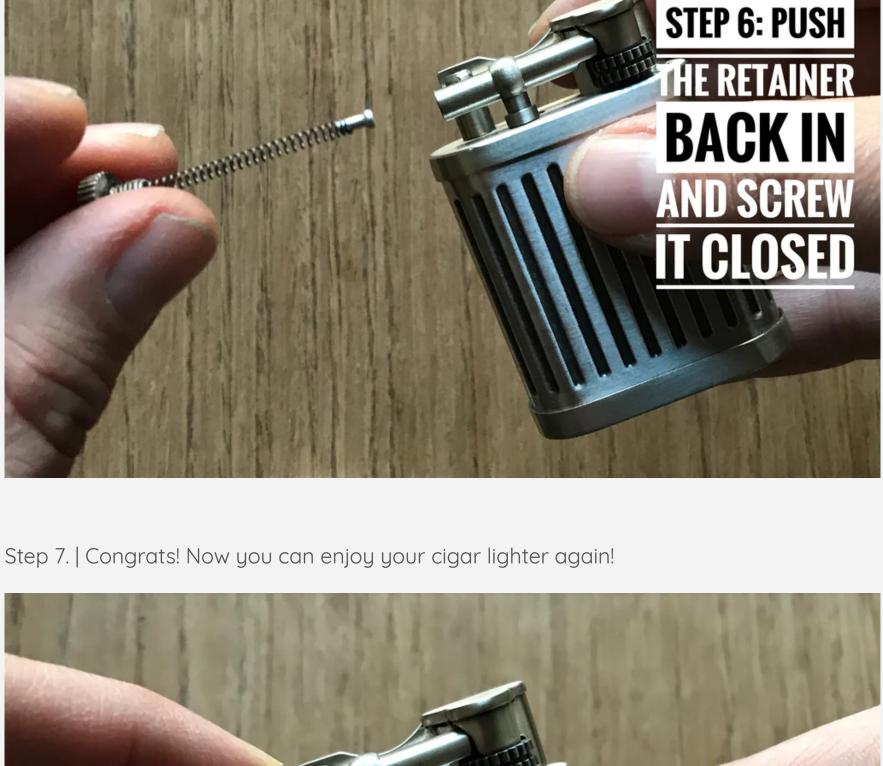
Step 2. | Make sure you keep the retainer pieces together (screw, spring, and metal rod)

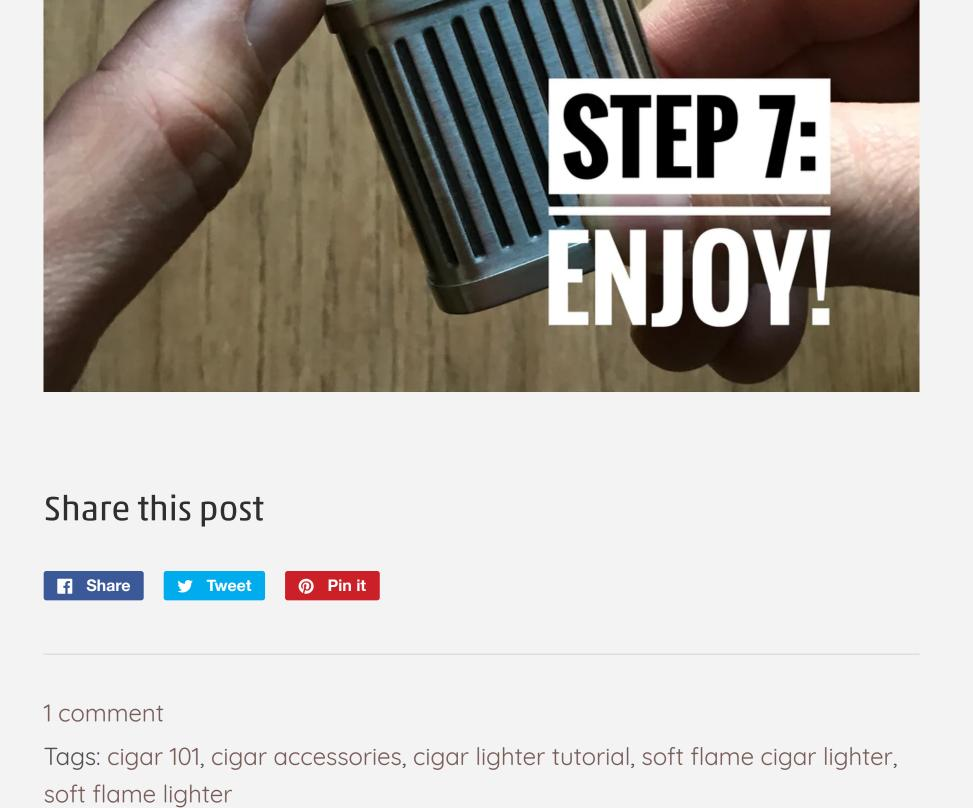












← Older Post

David Haney on Sep 22, 2021

1 comment Leave a comment > Great advice a lot of help Thanks a lot

Leave a comment

## Email

Name

Message

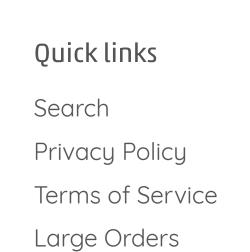
Please note, comments must be approved before they are published.

**POST COMMENT** 


Newsletter

Email Address


follow us on instagram








Promotions, new products and sales. Directly to your inbox.



Newer Post →






When you open your humidor with Boveda inside, you can be sure your cigars are protected.

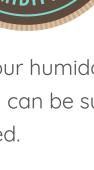






**SIGN UP** 







VISA